SICA)) loudspeakers R

12 C 2 CP 8Ω

Code Z007852

2" voice coil Kapton former Cloth surround with Double Asymmetric Rolls Technology (DAR) 1" throath diameter for Compression Driver

Front-loaded perforated horn to improve the coupling with the woofer Ferrite Magnet Circuit Possibility to use different Compression Drivers

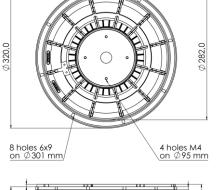
12" | 400 W

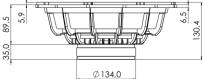
98.0 dB sensitivity

Frequency Range 60-3500 Hz



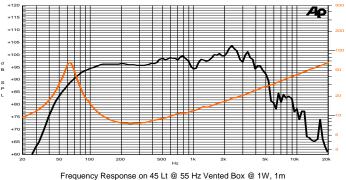
Coaxial





General Spec	ifications		
Nominal Diameter			320 mm (12")
Nominal Impedance			8 Ω
Rated Power AES ⁽¹⁾			200 W
Continuous Program Power ⁽²⁾			400 W
Sensitivity @ 1W/1m ⁽³⁾			98.0 dB
Voice Coil Diameter			50 mm (2")
Voice Coil Winding Depth			14 mm
Magnetic Gap Depth			8 mm
Flux Density			1.08 T
Magnet Weight			1100 g
Net Weight			3.8 kg
Thiele & Sma	II Parameters (4)		
Re	6.2 Ω	Fs	58.4 Hz
Qms	5.60	Qes	0.49
Qts	0.45	Mms	40.0 g
Cms	186 µm/N	Bxl	13.70 Tm
Vas	74.31	Sd	530.9 cm ²
X max ⁽⁵⁾	+/-4.5 mm	X var ⁽⁶⁾	+/-7.0 mm
ηο	2.91 %	Le (1kHz)	0.83 mH





Free Air Impedance

Constructive Characteristics	
Magnet	Ferrite
Basket Material	Aluminium Die-Cast
Voice Coil Winding Material	Copper
Voice Coil Former Material	Kapton
Cone Material	Paper
Cone Treatment	No
Surround Material	Treated Cloth
Dust Dome Material	None
Mounting Information	
Overall Diameter	320 mm
Baffle Cutout Diameter	284 mm
Mounting Holes	8 holes 6x9 on ø301 mm
Total Depth	130.4 mm
Throath Diameter for Compression Driver	25.4 mm
Compression Driver Mounting Holes	4 holes M4 on ø95 mm

(1) Rated Power measured with 2-hour test with pink noise signal, 6dB crest factor, loudspeaker in free air, power calculated on rated Zmin. (2) Power on Continuous Program is defined as 3dB greater than the Rated Power. (3) Calculated by Thiele & Small parameters, for SPL average in box refer to frequency response. (4) Thiele & Small parameters measured with laser system after preconditioning test. (5) Measured with respect to a THD of 10%. (6) Value corresponding to a decay of the Force Factor, or Compliance, or both, equal to the 50% of the small signal value. (7) Drawing dimensions: mm.